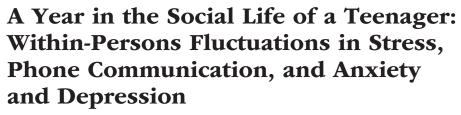


Empirical Article



Clinical Psychological Science 2021, Vol. 9(5) 791–809 © The Author(s) 2021 Article reuse guidelines: sagepub.com/journals-permissions DOI: 10.1177/2167702621991804 www.psychologicalscience.org/CPS









Alexandra M. Rodman<sup>1</sup>, Constanza M. Vidal Bustamante<sup>1</sup>, Meg J. Dennison<sup>2</sup>, John C. Flournoy<sup>1</sup>, Daniel D. L. Coppersmith<sup>1</sup>, Erik C. Nook<sup>1</sup>, Steven Worthington<sup>3</sup>, Patrick Mair<sup>1</sup>, and Katie A. McLaughlin<sup>1</sup>

<sup>1</sup>Department of Psychology, Harvard University; <sup>2</sup>Australian Childhood Foundation, Ringwood, Victoria, Australia; and <sup>3</sup>Institute for Quantitative Social Science, Harvard University

### **Abstract**

Stressful life events (SLEs) are strongly associated with the emergence of adolescent anxiety and depression, but the underlying mechanisms remain poorly understood, especially at the within-persons level. We investigated how adolescent social communication (i.e., frequency of calls and texts) following SLEs relates to changes in internalizing symptoms in a multitimescale, intensive, year-long study (N = 30; n = 355 monthly observations;  $n \approx 5,000$  experience-sampling observations). Within-persons increases in SLEs were associated with receiving more calls than usual at both the month and moment levels and making more calls at the month level. Increased calls were prospectively associated with worsening internalizing symptoms at the month level only, suggesting that SLEs rapidly influence on internalizing symptoms. Finally, increased incoming calls prospectively mediated the association between SLEs and anxiety at the month level. We identify adolescent social communication fluctuations as a potential mechanism conferring risk for stress-related internalizing psychopathology.

#### **Keywords**

stress, phone communication, depression, anxiety, longitudinal, open data, open materials

Received 2/10/20; Revision accepted 11/25/20

The prevalence of anxiety and depression disorders increases dramatically across adolescence. Adolescence is characterized by elevated risk for first onset of anxiety or depression (Hankin et al., 1998; Kessler et al., 2005; Paus et al., 2008). The onset of internalizing disorders during adolescence is associated with heightened risk for comorbid disorders, greater functional impairment, and a more severe and disabling course (Fombonne et al., 2001a, 2001b; Pine et al., 1998). Understanding the mechanisms that contribute to this heightened risk for anxiety and depression during adolescence may help to identify targets for early interventions.

Exposure to stressful life events (SLEs) is a well-established risk factor for anxiety and depression (Hammen, 1991,

2005; Kendler et al., 1999; Mazure, 1998; McEwen, 2003; McLaughlin et al., 2012), and adolescence is a time of particular vulnerability following exposure to SLEs. The coupling between stress exposure and negative affect and psychopathology is elevated among adolescents relative to children and adults (Espejo et al., 2007; Grant et al., 2003, 2004; Larson & Ham, 1993; Monroe et al., 1999). Stressors that are severe (e.g., childhood trauma; McLaughlin et al., 2012) or chronic (Chaby et al., 2015) are particularly likely to lead to the emergence of anxiety

# **Corresponding Author:**

Alexandra M. Rodman, Department of Psychology, Harvard University E-mail: arodman@fas.harvard.edu

and depression; however, even daily hassles and normative stressors (e.g., peer conflict, the breakup of a romantic relationship) are associated with subsequent increases in anxiety and depression symptoms in adolescents (Hammen, 2005; Jenness et al., 2019; Monroe et al., 1999). Although much of this research has used cross-sectional designs that examine between-persons variables, longitudinal studies have also demonstrated associations of SLEs with subsequent changes in anxiety and depression at the within-persons level (Cole et al., 2006; Ge et al., 2001; Hankin, 2008). For example, recent work from our group found that within-persons deviations in exposure to stress (i.e., increases relative to one's own average level of stress exposure) predicted subsequent increases in depression symptoms several months later in adolescents (Jenness et al., 2019). However, the mechanisms underlying this tight temporal coupling of stress with anxiety and depression symptoms remain poorly understood. Greater understanding of these mechanisms is essential to identifying and intervening on processes that confer risk for stress-related psychopathology during adolescence. In the current study, we used an intensive longitudinal design to examine the role of social communication as a potential mechanism linking dynamic fluctuations in SLEs with anxiety and depression symptoms during adolescence.

Adolescents experience dramatic changes in the complexity of their social experiences (Nelson et al., 2005). Compared with children, adolescents spend more time with peers than family (Barnes et al., 2007; Larson, 2001), have less stability in peer relationships (Cairns et al., 1995), and place greater importance on peer relationships (Brown, 1990). The need for social belonging is a fundamental human drive (Baumeister & Leary, 1995), and a lack of social support is associated with elevated risk for many negative outcomes, including anxiety and depression (Cacioppo & Hawkley, 2003; Coppersmith et al., 2019; Weeks et al., 1980). This is especially true during adolescence (Somerville, 2013); adolescents exhibit heightened emotional and physiological responses to peer evaluation relative to children or adults (Rodman et al., 2017; Sebastian et al., 2010; Silk et al., 2012; Somerville et al., 2013; Stroud et al., 2009), and social rejection is strongly associated with anxiety and depression symptoms during this period (Prinstein & Aikins, 2004; Williams, 2007).

Given the importance of social relationships and their relation to anxiety and depression during adolescence, it is possible that changes in social behaviors could serve as a mechanism linking SLEs with internalizing psychopathology. Prior work shows that adolescents are more likely to seek social support from peers and parents during times of heightened perceived stress through both traditional (e.g., face-to-face communication; Galaif

et al., 2003) and digital means (e.g., online communication; Frison & Eggermont, 2015; Oh et al., 2013). However, the downstream implications of seeking support through digital means are not clear, and existing evidence on whether this type of social engagement is helpful is mixed.

Decades of research have demonstrated that social support mitigates risk for internalizing problems following exposure to stressors (Cohen, 2004; Cohen & Wills, 1985; Herman-Stahl & Petersen, 1996), suggesting that support-seeking behaviors are an adaptive coping response during periods of stress. Indeed, studies have shown that support-seeking behaviors following SLEs are associated with fewer symptoms of anxiety and depression (Clarke, 2006). Adolescents who endorsed seeking out parental and peer social support following SLEs had enhanced life and relationship satisfaction (Saha et al., 2014) and fewer depression symptoms over time (Murberg & Bru, 2005). In addition, the quality of parental and peer relationships, including the ability to use these relationships for support, is a protective factor associated with lower depression symptoms (Coppersmith et al., 2019; Prinstein et al., 2000), particularly following exposure to stress during adolescence (Alto et al., 2018). Thus, social engagement, even through digital means, following SLEs could be associated with reduced subsequent depression and anxiety symptoms.

Social communication through mobile devices (e.g., phone calls and text messaging) has become one of the most important modes of peer communication among adolescents (Lenhart et al., 2010), and prior work finds mixed results concerning its impact on psychological well-being. Although some previous work has suggested that frequency of phone communication, even at high intensities, is associated with lower levels of loneliness, stronger relational bonds, increased perceived social support, and fewer symptoms of anxiety and depression (George et al., 2018; Padilla-Walker et al., 2012), other work has found that high levels of phone communication may be maladaptive, suggesting this dramatic shift in social communication has rapidly changed the landscape of adolescent social life in ways that may not be fully realized (Murdock, 2013). Indeed, studies have found either no relationship between frequency of phone communication and social closeness among adolescents and young adults (Roser et al., 2016; Thomée et al., 2011) or that sending more texts was actually associated with less fulfilling relationships and conversations (Angster et al., 2010).

In addition, high volumes of digital communication have been associated with worse well-being and daily functioning (Lister-Landman et al., 2017; Sánchez-Martínez & Otero, 2008), including greater symptoms of depression and anxiety (Coyne et al., 2018, 2019; Redmayne

et al., 2013; Roser et al., 2016; Thomée et al., 2011). In fact, one study showed that interpersonal stressors were more strongly associated with emotional distress in young adults who engaged in high levels of texting (Murdock, 2013). Note that the relationships between phone communication and psychological well-being have been examined at various timescales—with some researchers examining how reported frequency of phone communication relates to well-being within the same day (George et al., 2018) and others examining these relationships over the course of months or years (Padilla-Walker et al., 2012; Thomée et al., 2011)—and this may contribute to inconsistent findings. In addition, previous work has suggested that although fluctuations in internalizing symptoms occur on the order of weeks to months (Hammen, 2005; Monroe & Reid, 2008), the tight coupling between stress and negative affect occurs on a more granular scale (i.e., hours to days; Larson & Ham, 1993; Sliwinski et al., 2009; Stawski et al., 2008; Zawadzki et al., 2019). Thus, extant evidence is mixed as to the psychological consequences of phone communication intensity, and a greater focus on the impact of within-persons fluctuations in frequency of social communication following stress examined at multiple timescales could clarify these relationships.

In addition, the vast majority of previous work that examined adolescent communication on mobile devices and internalizing problems is based on subjective estimates of phone use, which are subject to inaccuracies and biases inherent in self-reported behaviors (Aydin et al., 2011; Inyang et al., 2009). More recent work has leveraged technological advancements in passively measuring objective phone behaviors via smartphones (Sequeira et al., 2019; Torous et al., 2016). Although some studies in which individual differences in screen time or social media use were examined have found no or minimal effects on well-being (Orben & Przybylski, 2019a, 2019b), other researchers using within-persons approaches have found links between phone behavior (e.g., screen time and frequency of phone communication) and reported stress levels (Sano et al., 2018), personality characteristics (e.g., extraversion; Harari et al., 2020), and anxiety and depression symptoms (Saeb et al., 2015). We extend this work by examining how fluctuations in objectively measured phone communication following SLEs relate to anxiety and depression in an intensive longitudinal design.

In the current study, we aimed to determine whether changes in social communication during periods of high exposure to stressors are a potential candidate mechanism through which SLEs might influence internalizing psychopathology during adolescence. We examined anxiety and depression separately because they represent distinct subcomponents of internalizing

symptoms that may relate to social communication in different ways. For example, it may be the case that anxiety is activating and related to hypervigilant monitoring of social communication, whereas depression is related to withdrawal from social communication. We also employed a combination of both month and moment levels of assessment to examine these associations at different timescales. At the month level, we examined whether within-persons fluctuations in exposure to SLEs were associated with subsequent changes in the frequency of phone communication. In addition, we evaluated whether these fluctuations in the frequency of phone communication were associated with subsequent changes in anxiety and depression symptoms. Finally, we assessed whether fluctuations in the frequency of phone communication were a mechanism linking SLEs with anxiety and depression at the withinpersons level. To examine these associations at a more granular level, we used experience-sampling methods (ecological momentary assessments [EMAs]) to assess how associations between perceived stress, phone communication, and reported depressed and anxious affect unfold over the course of a day.

### **Method**

# **Participants**

Our sample was designed to examine associations of SLEs, frequency of phone communication, and internalizing symptoms at the within-persons level. A sample of 30 female adolescents ages 15 to 17 years participated in a year-long longitudinal study that included 12 in-lab assessments conducted each month (n = 355monthly assessments) and a total of 12 weeks of EMAs spread across four waves of 3-week periods in which participants reported on stress and affect three times daily (n = nearly 5,000 EMAs; see Table 1). Participants were recruited from schools, libraries, public transportation, and other public spaces in the general community in Seattle, Washington, between April 2016 and April 2018. Inclusion criteria included female sex, ages 15 to 17 years, possession of a smartphone with a data plan, and English fluency.

We focused on adolescent females in this age range given higher levels of depression and anxiety symptoms among adolescent females than males (e.g., Hankin et al., 1998; Lewinsohn et al., 1995) as well as more problematic phone use (Roser et al., 2016). Social communication via mobile phones also appears to peak around this age (Coyne et al., 2018). Our study was well powered to examine within-persons associations between SLEs, frequency of phone communication, and symptoms of anxiety and depression over time, and

Table 1. Descriptive Statistics and ICCs for Each Dependent Variable

Dependent variable	N	n	M	SD	Range	Possible range	ICC
Stress							
Month level							
Stressful life events	30	356	2.50	3.33	0-19		.246
Chronic stress	30	356	4.22	1.87	0–8	0–8	.697
Moment level							
EMA stress, morning	30	1,414	3.22	1.85	1–7	1-7	.493
EMA stress, afternoon	30	1,727	3.11	1.81	1–7	1-7	.454
EMA stress, night	30	1,740	3.07	1.84	1–7	1–7	.438
Social behaviors							
Month level							
Outgoing calls (per day)	28	294	2.15	2.21	0.05-16.68		.555
Incoming calls (per day)	28	294	1.54	1.92	0-19.6		.621
Outgoing texts (per day)	26	268	33.04	38.18	0.11-220.59		.774
Incoming texts (per day)	26	275	39.22	42.07	0.44-245.85		.724
Moment level							
Outgoing calls, morning	28	3,986	0.78	1.41	0-22		.055
Outgoing calls, afternoon	28	5,266	1.41	2.04	0-19		.108
Outgoing calls, night	28	5,131	1.58	2.49	0-34		.125
Incoming calls, morning	28	3,986	0.60	1.08	0-27		.068
Incoming calls, afternoon	28	5,266	0.93	1.38	0-22		.114
Incoming calls, night	28	5,131	1.11	2.29	0-75		.126
Outgoing texts, morning	26	6,267	8.89	16.27	0-210		.388
Outgoing texts, afternoon	26	6,789	11.48	17.67	0-173		.355
Outgoing texts, night	26	6,724	17.38	28.22	0-308		.335
Incoming texts, morning	26	6,267	10.84	19.90	0-704		.258
Incoming texts, afternoon	26	6,789	14.01	21.08	0-407		.270
Incoming texts, night	26	6,724	21.10	32.61	0-312		.292
Clinical symptoms							
Month level							
Generalized anxiety (GAD-7)	30	355	5.11	3.83	0-14	0-21	.613
Depression (PHQ-9)	30	355	5.41	4.06	0-17	0-27	.630
Moment level							
EMA depressed, morning	30	1,418	2.18	1.59	1-7	1-7	.444
EMA depressed, afternoon	30	1,730	2.07	1.53	1–7	1-7	.371
EMA depressed, night	30	1,747	2.06	1.53	1–7	1-7	.387
EMA anxious, morning	30	1,419	3.17	1.77	1–7	1-7	.492
EMA anxious, afternoon	30	1,732	3.07	1.80	1–7	1-7	.485
EMA anxious, night	30	1,750	2.95	1.80	1–7	1-7	.462

Note: N = number of subjects; n = number of observations; ICC = intraclass correlation; EMA = ecological momentary assessment; GAD-7 = Generalized Anxiety Disorder-7 (Spitzer et al., 2006); PHQ-9 = Patient Health Questionnaire-9 (Kroenke et al., 2001).

there was sufficient power (> 80%) to detect small within-persons effects (as small as  $\beta$  = 0.11). For more information on the simulated power analysis approach, see Supplemental Materials and Figure S4 in the Supplemental Material available online.

Participants were excluded according to the following criteria: IQ less than 80, active substance dependence, psychosis, presence of pervasive developmental disorders (e.g., autism), MRI ineligibility (e.g., metal

implants), psychotropic medication use, active safety concerns, and inability to commit to the year-long study procedure. A total of 18 participants (60%) had experienced a lifetime mood or anxiety disorder assessed at the first monthly visit, and 12 participants (40%) met criteria for an internalizing disorder during the year they participated in the study, assessed at the final monthly visit. Mood and anxiety disorder were assessed using the Kiddie Schedule for Affective Disorders and

Schizophrenia (K-SADS; Kaufman et al., 1997). Twentytwo participants identified as White (73%), four identified as Asian (13%), two identified as Black (7%), and two identified as mixed race (7%). Participants' incometo-needs ratios were computed using their parents' report of total combined household income and household size. Four participants were in families with income below the poverty line (i.e., income-to-needs ratio below 1; 13%), 12 participants' ratios were between 1 and 3 (30%), and 13 participants' ratios were between 3 and 10 (33%). One participant did not provide income information. All study procedures were approved by the Institutional Review Board at the University of Washington. Written informed consent was obtained from legal guardians, and adolescents provided written assent. Participants were paid increasing amounts of money for each monthly visit, for a total of \$905 in possible earnings (see Table S1 in the Supplemental Material).

# **Procedures**

Month-level assessments of stressful life events and internalizing symptoms were administered at each of the 12 monthly visits. This intensive longitudinal design resulted in a total of 360 possible month-level observations of stressful life events and symptoms over the study period, and participants attended 355 out of 360 study visits (98.6% completion rate).

Moment-level assessments measured perceptions of stress, depressed affect, and anxious affect and were collected via smartphone (through the MetricWire app; Versions 3.1.0–3.5.1; https://www.metricwire.com). Moment-level assessments of perceived stress and affect were collected three times a day, during the morning, afternoon, and evening, for 3 weeks at four separate times across the year-long study (i.e., a total of 12 weeks of moment-level assessments across four waves). Participants were counterbalanced to receive the first wave either in the first or second month of the study, and subsequent waves occurred during a random month in each quarter of the rest of the year-long study (i.e., approximately every 3 months). By adopting a multiwave approach to experience sampling, we aimed to provide broad coverage of participants' momentary experiences without overburdening them. During experience-sampling periods, participants received three prompts each day in the morning (7:00 a.m.), afternoon (12:00 p.m.), and evening (5:00 p.m.) to complete a short survey about how they felt in that moment. Participants were able to delay surveys for up to 2 hr if they were unable to complete them immediately. Participants responded to nearly 5,000 prompts for each item of perceived stress, depressed affect, and anxious affect (see Table 1).

Unfortunately, a number of issues in the MetricWire tool made it impossible to compute the exact proportion of moment-level assessments that participants completed. Specifically, the software did not consistently record when prompts were sent to participants, making it impossible to know whether a prompt was ignored by the respondent or not actually sent. Although these issues have been resolved in newer versions of the tool, they had not yet been addressed in the version that was available at the time we started the study. Although we cannot compute the exact response rate for momentlevel assessments, we can estimate that if all planned prompts had reached participants, they would have a received a maximum of 7,560 prompts. Thus, at the very least, participants completed more than 65% of all possible prompts despite these technical issues, which is a rate that is at or above standard for this sampling approach (van Roekel et al., 2019).

### Assessments

## Exposure to stress.

Month-level assessment. SLEs occurring in the past month were assessed at each study visit using the UCLA Life Stress Interview (Hammen, 1988), a semistructured interview designed to objectively measure the impact of life events. The interview uses a contextual threat approach for assessing both chronic stress (e.g., ongoing conflict in the home, long-term medical issues) as well as acute life events or episodic stressors (e.g., failing a test, breakup of a romantic relationship). The interview has been extensively validated, adapted for use in adolescents, and considered to be the gold standard for assessing SLEs (Daley et al., 1997; Hammen, 1991). Structured prompts are used to query numerous domains of the child's life (i.e., peers, parents, household/extended family, neighborhood, school, academic, health, finance, and discrimination). Each episodic stressor is probed to determine timing, duration, severity, and coping resources available. Research personnel objectively coded the severity of each experience for a child of that age and sex on a 9-point scale ranging from 1 (none) to 5 (extremely severe), including half-points. These values were transformed to an integer scale from 0 to 8 for analyses. Following prior work, a total episodic stress score was computed by taking the sum of the severity scores of all reported events, which reflects both the number and severity of episodic stressors (Hammen et al., 2000), referred to hereafter as SLEs. If the participant did not report any SLEs, she received a score of zero for that month. The interview was administered at each monthly visit to assess SLEs occurring since the previous visit (see Table 1 and Fig. S1 in the Supplemental Material). Although analyses focus on the effect of all types of SLEs on social communication and psychopathology,

we provide supplemental analyses examining the effect of interpersonal SLEs and chronic stress on these outcomes in Tables S2 and S10 in the Supplemental Material.

*Moment-level assessment.* When prompted by the Metric-Wire app, participants responded to questions assessing stress in the current moment. In each prompt, stress was defined for participants in the statement: "Stress is a situation where a person feels upset because of something that happened unexpectedly or when they are unable to control important things in their life." Participants then responded to the question "Do you feel this kind of stress right now?" on a 7-point scale (1 = not at all, 7 = very stressed).

## Internalizing psychopathology.

Month-level assessment. Generalized anxiety symptoms were measured at each study visit with the Generalized Anxiety Disorder–7 (GAD-7) scale, which assesses anxiety symptoms occurring in the preceding 2 weeks. Seven items are scored on a Likert scale ranging from 0 to 3; higher scores indicate greater symptom severity. The GAD-7 has good reliability and validity (Spitzer et al., 2006) and demonstrated good internal consistency across all time points in the current study (αs = .80–.90; Table 1; see Fig. S2 in the Supplemental Material).

Depression symptoms were measured at each study visit with the Patient Health Questionnaire–9 (PHQ-9) scale, which assesses depression symptoms occurring in the preceding 2 weeks. Nine items are scored on a Likert scale ranging from 0 to 3; higher scores indicate greater symptom severity. The PHQ-9 has good reliability and validity (Kroenke et al., 2001) and demonstrated good internal consistency across all time points in the current study ( $\alpha$ s = .76–.90; Table 1; see Fig. S2 in the Supplemental Material).

Moment-level assessment. At each MetricWire prompt, participants also rated their current feelings of depression and anxiety by responding to the questions "How depressed do you feel right now?" and "How anxious do you feel right now?" on 7-point scales (1 = not at all, 7 = very depressed/anxious). Depression and anxiety were not defined for participants, allowing this measure to capture idiosyncratic conceptualizations of these states.

**Phone communication.** Continuous, passive monitoring of phone communication occurred on mobile devices throughout the study period using an app (i.e., iMazing for iPhone and SMS Call & Log Backup for Android) that downloaded incoming and outgoing phone call and text message logs. Phone call and text activity since the previous visit were downloaded each month. All identifying information was immediately removed from these logs using a custom script. We quantified the number and length

of incoming and outgoing communications. At the month level of analysis, summaries of calls and texts were aggregated per month and converted into daily averages of phone and text communication to account for differences in the lag time between monthly visits across participants (Table 1; see Fig. S3 in the Supplemental Material). Secondary analyses examining duration of calls and text messages are included in the Supplemental Material. At the moment level of analysis, summaries of calls and texts were aggregated over morning (7:00 a.m.–12:00 p.m.), afternoon (12:01 p.m.–5:00 p.m.), or evening (5:01 p.m.–12:00 a.m.) epochs of the day to parallel the timing of experience-sampling surveys.

# Statistical analysis

Overall, analyses focused on evaluating the role that fluctuations in the frequency of social communication might play as a mechanism linking experiences of stress with internalizing symptoms. To do so, we estimated models designed to disaggregate between-persons and within-persons effects over the course of the year. First, we evaluated these within-persons effects at the month level while controlling for between-persons effects for the following associations: (a) SLEs and internalizing symptoms, (b) SLEs and frequency of social communication (i.e., number of phone calls and text messages), and (c) frequency of social communication and internalizing symptoms. Finally, we performed a mediation analysis to evaluate whether fluctuations in the frequency of social communication might serve as a mechanism prospectively linking SLEs with internalizing symptoms. We undertook additional analyses examining these prospective relationships at the moment level by examining whether reported stress earlier in the day predicted changes in phone communication later in the day and whether these fluctuations in phone communication were associated with subsequent depressed or anxious affect.

All regression and mediation analyses were carried out in a Bayesian framework because of its flexibility in computing models with varied specifications, including a within-persons mediation analysis, and intuitive interpretation of the 95% highest posterior density (HPD) credible interval (CR), which signifies a 95% probability of the true population parameter being within the interval. We conducted Bayesian hierarchical linear models with unit of time (i.e., study month or day) nested within subjects, and a random intercept was allowed to vary across subjects. All models included study month (for month-level analyses) or day (for moment-level analyses) and school status (i.e., months or days dummy coded for in school vs. out of school for summer or weekends) as nuisance covariates.

Models were estimated using the Stan language (Stan Development Team, 2018) and the brms (Version 2.12.0; Bürkner, 2017) and sjstats (Version 0.17.6; Lüdecke, 2019) packages for the R software environment (Version 3.5.2; R Core Team, 2019). Weakly informative priors specifying a Gaussian distribution (M = 0, SD = 10) were used to represent our diffuse prior knowledge of the fixed and random effects (see the Supplemental Material for more information about model specification and Table S3 in the Supplemental Material for complementary analyses). For each parameter, we sampled from four stationary Markov chains that approximated the posterior distribution using the Monte Carlo no U-turn sampler (Hoffman & Gelman, 2014). Each Markov chain comprised 15,000 sampling iterations, including a burnin period of 2,500 iterations, which were discarded. Convergence of the four chains to a single stationary distribution was assessed via the Gelman-Rubin convergence statistic (Gelman & Rubin, 1992). HPD 95% CR for all parameters were then calculated from these samples and carried forward for inference, in which CRs that did not contain zero were considered statistically significant.

To dissociate between- and within-persons effects of predictors of interest in month-level analyses, we used within-individuals centering (i.e., centering each participant's observations at the month level around her person-specific mean across the year-long study period) and between-subjects centering at the year level (i.e., centering each participant's mean level for the entire study period relative to the overall mean for the entire sample). Both within- and between-persons terms were included in all models at the same time. This approach orthogonalizes variation in a given predictor into between- and within-persons variability (Enders & Tofighi, 2007), accounting for the dependent nature of the data both over time and within subjects while controlling for trait-level characteristics of each predictor. When assessing within-persons effects at the month level, we computed both concurrent and lagged-analysis models to assess for prospective relationships.

In moment-level analyses, a slightly different approach was taken to constrain analyses to relationships within-day, examining associations from morning to afternoon and afternoon to evening but not evening to the following morning. In addition, given the structure of the school day, it is possible that these relationships differ across the span of a day. Thus, we first examined the association of morning predictors (i.e., stress, frequency of phone communication) on afternoon outcomes (i.e., frequency of phone communication, depressed and anxious affect) controlling for between-persons effects (i.e., the average trait level of the predictor across the year) and morning level of

outcome. The same procedure was repeated for afternoon predictors on evening outcomes. At the moment level, within-persons effects were computed for lagged analyses only, given the inherently staggered nature of experience-sampling surveys and aggregated phone communication values.

Multilevel within-persons mediation models were estimated when significant associations were found between the predictor and the putative mediator and between the mediator and outcome. Mediation models were computed with predictor, mediator, and outcomes all measured at the within-persons level (i.e., a Level 1-1-1 mediation) by combining coefficients from two separate Bayesian hierarchical models using the same approach described above for the regression models. The first model, from predictor to mediator, yielded an estimate of the coefficient for the proximal indirect path (a), whereas the second model, and the dependent variable was regressed on the predictor and mediator, yielded coefficients for the distal indirect path (b) and the *direct path* (*c'*). Coefficients from the *a* and *b* paths were multiplied to calculate the indirect effect, and this in turn was divided by the *total effect* (indirect + c') to quantify the proportion of variance mediated. HPD 95% CRs were then calculated from these samples for the indirect effect and proportion of variance mediated and used to determine statistical significance. Only relationships at the month level satisfied the requirements to compute a mediation model, thus mediation model analyses were restricted to month-level relationships.

### **Results**

## SLEs and internalizing symptoms

When we examined relationships at the month level, Bayesian hierarchical models revealed significant associations between SLEs and internalizing symptoms (Table 2). Within-persons fluctuations in SLEs were significantly associated with increases in anxiety symptoms in the same month but not the following month. Increases in SLEs were not concurrently associated with depression symptoms in the same month but predicted worsening depression symptoms the following month (Figs. 1a and 1b).

At the moment level, within-persons fluctuations in reports of morning stress significantly predicted depressed and anxious affect in the afternoon while controlling for between-persons differences in perceived stress and morning levels of depressed and anxious affect. The same pattern was found when we examined the association of afternoon perceived stress with evening depressed and anxious affect (Table 3).

**Table 2.** Bayesian Hierarchical Model Outcomes at the Month Level

Model	Within-persons effects							
	Concurrent			Lagged				
	b	SE	95% CR	b	SE	95% CR		
Stressful life events predicting								
Generalized anxiety (GAD-7)	0.133	0.045	[0.047, 0.221]	0.027	0.049	[-0.069, 0.121]		
Depression (PHQ-9)	0.088	0.048	[-0.001, 0.186]	0.129	0.051	[0.028, 0.227]		
Stressful life events predicting								
Outgoing calls	0.142	0.031	[0.080, 0.201]	0.105	0.031	[0.040, 0.164]		
Incoming calls	0.077	0.025	[0.024, 0.122]	0.069	0.026	[0.016, 0.119]		
Outgoing texts	0.257	0.410	[-0.546, 1.038]	0.031	0.427	[-0.789, 0.874]		
Incoming texts	0.473	0.489	[-0.502, 1.415]	0.261	0.492	[-0.725, 1.205]		
Outgoing calls predicting								
Generalized anxiety (GAD-7)	0.238	0.096	[0.048, 0.427]	0.150	0.098	[-0.044, 0.341]		
Depression (PHQ-9)	0.228	0.101	[0.034, 0.425]	0.099	0.102	[-0.101, 0.300]		
Incoming calls predicting								
Generalized anxiety (GAD-7)	0.293	0.118	[0.055, 0.520]	0.452	0.126	[0.198, 0.696]		
Depression (PHQ-9)	0.244	0.122	[-0.002, 0.483]	0.204	0.132	[-0.062, 0.464]		
Outgoing texts predicting								
Generalized anxiety (GAD-7)	0.013	0.008	[-0.004, 0.029]	0.012	0.010	[-0.007, 0.032]		
Depression (PHQ-9)	0.013	0.009	[-0.003, 0.031]	0.002	0.010	[-0.017, 0.021]		
Incoming texts predicting								
Generalized anxiety (GAD-7)	0.010	0.007	[-0.003, 0.023]	0.008	0.008	[-0.007, 0.024]		
Depression (PHQ-9)	0.015	0.007	[0.001, 0.029]	0.005	0.008	[-0.011, 0.019]		

Note: Boldface type denotes significant effects. b = unstandardized coefficient; CR = credible interval (15,000 samples); EMA = ecological momentary assessment; GAD-7 = Generalized Anxiety Disorder-7 (Spitzer et al., 2006); PHQ-9 = Patient Health Questionnaire-9 (Kroenke et al., 2001).

# SLEs and phone communication

At the month level, SLEs were consistently associated with the frequency of phone call behaviors (Table 2). Within-persons increases in SLEs were associated with making and receiving more phone calls than normal during the same month, and these relationships extended into the following month (Figs. 1c and 1d). SLEs were not associated with frequency of sending or receiving text messages either concurrently or in the following month.

When we examined these relationships at the moment level, reports of greater morning stress than usual predicted an increase in incoming calls in the afternoon while controlling for between-persons levels of perceived stress and incoming calls in the morning. This relationship was not significant when we examined afternoon stress to evening incoming calls. Momentary stress did not significantly predict changes in frequency of outgoing calls or texts (Table 3).

# Phone communication and internalizing symptoms

At the month level, within-persons fluctuations in the frequency of phone communication were also related to changes in internalizing symptoms (Table 2). When adolescents made more phone calls than usual, they reported experiencing greater symptoms of anxiety and depression during the same month. When adolescents received more phone calls than normal, they reported more symptoms of anxiety during the same month and the following month. Finally, adolescents that received more text messages than normal reported an increase in depression symptoms during the same month but not the following month (Figs. 1e–1h).

When we examined these relationships at the moment level, frequency of phone communication earlier in the day was not associated with depressed or anxious affect later in the day (Table 3).

# Social behaviors as a mediator of stress and internalizing symptoms

When we examined the relationships between SLEs, frequency of phone communication, and internalizing symptoms at the within-persons level, significant associations across each arm of the indirect path (i.e., SLEs to phone communication; phone communication to internalizing symptoms) emerged at the month level only. Below, we report the median estimate (to account

**Table 3.** Bayesian Hierarchical Model Outcomes at the Moment Level

	Within-persons effects							
	Morni	ng → afte	rnoon (lagged)	Afternoon → evening (lagged)				
Model	b	SE	95% CR	b	SE	95% CR		
EMA stress predicting								
EMA anxiety	0.135	0.032	[0.073, 0.195]	0.159	0.029	[0.100, 0.215]		
EMA depression	0.048	0.024	[0.003,  0.100]	0.063	0.025	[0.015, 0.111]		
EMA stress predicting								
Outgoing calls	-0.002	0.036	[-0.074, 0.066]	0.003	0.031	[-0.055, 0.065]		
Incoming calls	0.047	0.022	[0.005, 0.087]	0.007	0.048	[-0.081, 0.100]		
Outgoing texts	-0.181	0.344	[-0.870, 0.467]	-0.274	0.450	[-1.214, 0.573]		
Incoming texts	-0.185	0.393	[-0.980, 0.559]	-0.304	0.506	[-1.258, 0.672]		
Outgoing calls predicting								
EMA anxiety	0.067	0.044	[-0.017, 0.160]	-0.018	0.024	[-0.065, 0.027]		
EMA depression	0.027	0.035	[-0.046, 0.096]	0.008	0.019	[-0.029, 0.043]		
Incoming calls predicting								
EMA anxiety	0.026	0.054	[-0.076, 0.135]	-0.043	0.040	[-0.122, 0.034]		
EMA depression	-0.040	0.043	[-0.120, 0.042]	-0.061	0.033	[-0.127, 0.002]		
Outgoing texts predicting								
EMA anxiety	0.002	0.004	[-0.005, 0.008]	0.001	0.003	[-0.005, 0.006]		
EMA depression	0.001	0.003	[-0.005, 0.006]	0.002	0.002	[-0.003, 0.006]		
Incoming texts predicting								
EMA anxiety	0.002	0.003	[-0.005, 0.008]	0.002	0.003	[-0.003, 0.007]		
EMA depression	0.002	0.003	[-0.004, 0.007]	0.001	0.002	[-0.003, 0.005]		

Note: Boldface type denotes significant effects. b = unstandardized coefficient; CR = credible interval (15,000 samples); EMA = ecological momentary assessment; GAD-7 = Generalized Anxiety Disorder-7 (Spitzer et al., 2006); PHQ-9 = Patient Health Questionnaire-9 (Kroenke et al., 2001).

for skew) of the indirect effect and proportion mediated with 95% CR. For full statistical results of all mediation models tested, see Table S4 in the Supplemental Material.

We determined whether within-persons fluctuations in the frequency of phone communication mediated the relationship between stress and internalizing symptoms during the same month (concurrent mediation). We found that fluctuations in number of outgoing calls significantly mediated the within-persons relationship between SLEs and depression during the same month, accounting for 42.68% of the total effect of this relationship (Fig. 2a). By contrast, neither fluctuations in number of outgoing nor incoming calls mediated the within-persons relationship between SLEs and anxiety symptoms in the same month (see Table S4 in the Supplemental Material).

Next, we examined whether within-persons fluctuations in the frequency of phone communication mediated the prospective association between within-persons deviations in stress and changes in internalizing symptoms the following month (prospective mediation). Fluctuations in number of incoming calls significantly mediated the relationship between changes in SLEs and subsequent anxiety symptoms the following month, accounting for 39.38% of the total effect of this relationship (Fig. 2b). When also lagging the relationship between stress and incoming calls, we found that the number of incoming calls significantly mediated 38.70% of the total effect of the relationship between the previous month's SLEs and the following month's changes in anxiety symptoms (Fig. 2c). This prospective association suggests that there may be a sequential relationship to these factors in which stress may stir up an influx of phone communication that may drive worsening anxiety symptoms. Although the current study cannot speak to the exact nature of this influx in phone calls, secondary analyses aimed at understanding its correlates suggest that within-persons fluctuations in corumination may play a role in these outcomes (see Table S5 in the Supplemental Material).

## Discussion

Understanding the mechanisms that explain how SLEs foment internalizing symptoms during adolescence is crucial for early intervention and prevention efforts. Given the dramatic shifts in social experiences that

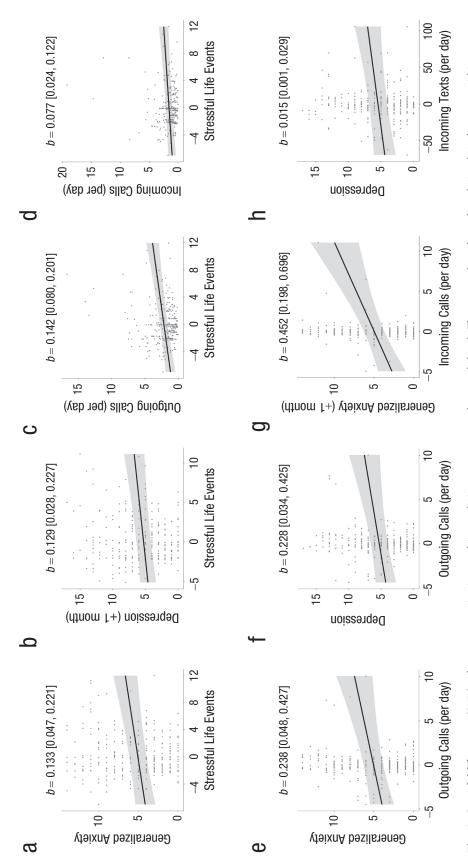
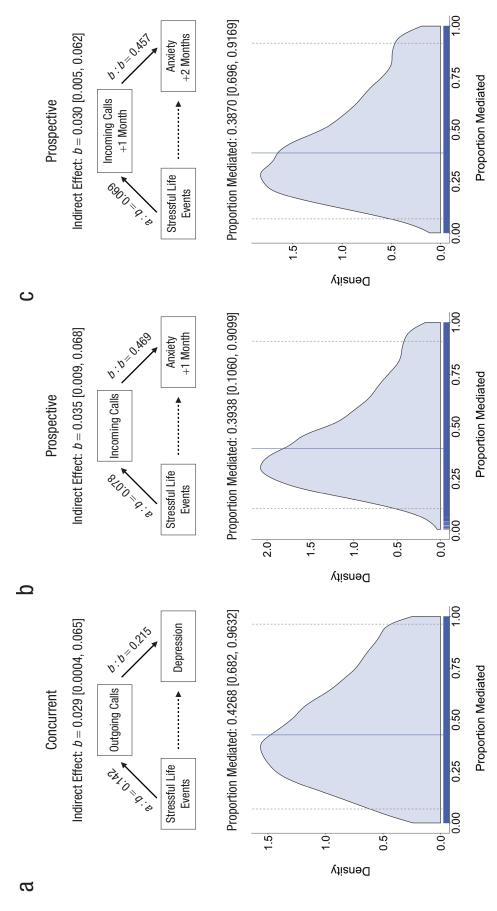


Fig. 1. Stressful life events (SLEs), phone communication, and internalizing symptoms at the month level. The scatterplots show the relationships between within-persons mean-centered daily outgoing calls per day and raw sum scores for (e) anxiety and (f) depression; between (g) within-persons mean-centered daily incoming calls per day and raw sum scores for anxiety; and between (h) within-persons mean-centered daily incoming texts per day and raw sum scores for depression. The black line indicates the mean-centered SLEs and raw sum scores for (a) anxiety and (b) depression and daily averages of (c) outgoing and (d) incoming phone calls; and between within-persons estimated effect from a Bayesian hierarchical model; the shaded area represents the 95% credible interval (15,000 samples).



within-persons fluctuations in number of incoming phone calls, and (c) previous stressful life events on subsequent symptoms of anxiety as mediated by within-persons fluctuations in number of incoming phone calls. Bayesian mediation model results are given, along with highest posterior density (HPD) credible intervals (CRs), displayed in brackets (15,000 samples). Erig. 2. Within-persons fluctuations in number of phone calls and changes in stress and depression and anxiety symptoms. The mediation models show the effect of (a) stressful life events on concurrent symptoms of depression, as mediated by changes in number of outgoing phone calls; (b) stressful life events on subsequent symptoms of anxiety, as mediated by Density and rug plots display the posterior density of the estimated proportion mediated (vertical blue lines indicate median estimates; vertical gray dashed lines indicate 95% CR).

occur during adolescence, we examined social communication as a potential mechanism linking stressors to internalizing psychopathology in adolescent females by objectively characterizing the frequency of phone calls and text messaging. Examination of these relationships at multiple timescales in an intensive longitudinal design positioned us to isolate within-persons fluctuations to determine how these associations unfolded dynamically over time. This approach revealed robust associations between within-persons fluctuations in SLEs and frequency of phone communication. Specifically, when adolescents experienced more stressors than was typical for them, they made and received more phone calls during the same month and the following month. The relationship between perceived stress and subsequent changes in incoming calls was also observed at the moment level. These changes in social communication were related to fluctuations in internalizing symptoms, but not momentary affect, such that months characterized by greater frequency of phone and text communication than usual were associated with withinpersons increases in both current and future anxiety or depression symptoms. Finally, mediation analyses showed that increases in incoming phone calls accounted for a significant proportion of the prospective withinpersons relationship between stress and subsequent anxiety symptoms the following month.

Given that evidence linking psychological well-being and phone communication is mixed (George et al., 2018; Murdock, 2013; Padilla-Walker et al., 2012; Roser et al., 2016), we sought to clarify this relationship using an intensive longitudinal design that capitalizes on the ability to passively collect actual frequency of phone communication. This approach afforded the ability to examine the sequential unfolding of the relationships between stressors, phone communication, and internalizing symptoms at multiple timescales over a year while using multimodal approaches of gathering data to reduce shared variance in measurement (i.e., standardized interview, passive digital monitoring, and subjective report). With these advancements, we provide evidence suggesting that within-persons fluctuations in SLEs are associated with changes in the frequency of phone communication that, in turn, are associated with anxiety and depression symptoms concurrently and prospectively. In contrast, the duration of calls and length of text messages were not significantly related to stressors or psychopathology, except for outgoing call length, whereby a weak, positive relationship was related to concurrent symptoms of depression. Thus, frequency of communication represents the metric of social communication that is associated with psychopathology following stress. Greater research is needed to identify the mechanisms through which stressors relate specifically to the frequency of social communication; these could include increases in rumination and worry (e.g., Michl et al., 2013), reassurance-seeking (Joiner et al., 1999), and desire for social support that occur following stressful life events. Contrary to the notion that enhanced social engagement would universally buffer adolescents from the harmful effects of stress, these findings highlight the potential negative consequences of certain forms of social communication during adolescence, particularly during periods characterized by greater levels of stress.

The consequences of social engagement may depend on both the nature of support-seeking behavior and whether it is met with a supportive response (Frison & Eggermont, 2015). A variety of social responses to stress can be maladaptive, including reassurance-seeking and corumination. Reassurance-seeking involves repeatedly soliciting confirmation of positive standing from others, which over time can lead to a deterioration of relationships and worsening of internalizing symptoms (Joiner et al., 1999; Potthoff et al., 1995; Prinstein et al., 2005). Corumination is characterized as dwelling on problems in conversation with others; although this tendency strengthens social bonds, it also predicts worsening symptoms of anxiety and depression in adolescents (Rose, 2002; Schwartz-Mette & Rose, 2012). In addition, although not measurable in this study, the extent to which support-seeking behaviors are actually met with an empathic response can mitigate or increase risk for stressrelated internalizing symptoms (Frison & Eggermont, 2015). Thus, certain kinds of social engagement following stressors could exacerbate risk for subsequent psychopathology.

When characterizing monthly within-persons fluctuations in SLEs, social communication, and symptoms of anxiety and depression over the course of a year, we replicated prior findings by demonstrating that within-persons fluctuations in exposure to stress—measured using a "gold-standard" interview-based approach—were concurrently and prospectively associated with changes in internalizing symptoms (Jenness et al., 2019). We extend this research by showing this relationship on both the month and moment levels of assessment and reaffirm that these deleterious effects of stress on mental health motivate additional research on the mechanisms underlying this connection.

We also found that when adolescents experienced more SLEs than was normal for them, they engaged in more phone calls during the same month and the following month, a pattern that also emerged at the moment level for incoming calls, suggesting a rapid coupling between stress and phone communication. A similar pattern was found for interpersonal stressors and phone communication in which greater interpersonal

stress was associated with higher frequency of phonecall, but not text-message, communication. Chronic stress was also similarly positively related to number of phone calls; however, chronic stress was also associated with reduced frequency of incoming text messages during the same month (see Table S2 in the Supplemental Material). This dissociation may be explained by the different relational purposes that phone calls and text messages serve. Although adolescents typically reserve conversations with parents and discussions about major life events for phone conversations (Madell & Muncer, 2007), text messaging among adolescents is used to maintain and reinforce existing bonds with close friends (Blair et al., 2015; Bryant et al., 2006). It is possible that during times of more severe or ongoing stress, adolescents pull for more substantive social support by way of phone calls while reducing engagement in text messages that serve a relational maintenance function and reflect more superficial communication.

To evaluate whether these responses to stress were adaptive or maladaptive, we examined how fluctuations in the frequency of social communication related to symptoms of anxiety or depression. Although not associated with momentary affect at a more granular timescale, analyses at the month level show that making more phone calls than usual was associated with increased symptoms of anxiety and depression during the same month and that greater incoming calls than usual was prospectively associated with worsening anxiety the following month. Moreover, receiving more phone calls following exposure to stressors accounted for a significant proportion of the prospective relationship between within-persons increases in SLEs and subsequent anxiety symptoms. The longitudinal nature of these data allows us to draw inferences about the directionality of these relationships (Maxwell & Cole, 2007), which suggests that an influx of phone calls following SLEs may drive subsequent worsening symptoms of anxiety. The dissociation in findings based on timescale may clarify the temporal dynamics of how phone communication affects well-being over time. Specifically, although within-day changes in phone communication were not significantly associated with depressed or anxious affect, the associations of increased phone communication on depression and anxiety symptoms may arise more gradually with an accumulation of increased communication given that a time frame of weeks to months is more relevant to symptom development and disorder onset (Hammen, 2005; Kendler et al., 1999). This general pattern extends previous work that used a within-subjects mediation design in adolescents rather than a cross-sectional moderation design and showed that young adults that are high-volume texters demonstrated stronger coupling between stress and internalizing symptoms (Murdock, 2013). Together, these findings suggest that withinpersons fluctuations in the frequency of social communication may be a potential mechanism linking stressors with internalizing symptoms. These findings may point to high-intensity phone communication relative to one's baseline as indicative of a marker of risk for psychopathology following exposure to stress.

Although increases in both making and receiving calls was associated with SLEs and concurrent anxiety and depression symptoms, only increases in the number of incoming calls were prospectively linked to worsening of anxiety the following month. This pattern was not observed for outgoing calls, which raises some interesting possible explanations. The influx in incoming calls could reflect a response from maladaptive social behaviors following stress. Although unlikely to be explained by reassurance-seeking behavior, which can erode relationships and result in less social engagement from others (Potthoff et al., 1995), corumination is one potential explanation for this pattern. To test this possibility, we examined whether within-persons fluctuations in self-reported corumination was associated with SLEs, phone communication, or internalizing psychopathology (see Table S5 in the Supplemental Material).

We found that within-persons increases in reported corumination were associated with greater frequency of incoming phone calls that same month and, consistent with prior work (Rose, 2002), worsening internalizing symptoms in the same month and the following month. Although not associated with SLEs, corumination may be a contributing factor that could help explain why increases in incoming phone calls following stress led to worsening symptoms of anxiety. Tracking of social communication, captured here by frequency of phone calls and text messages, could represent a stress-related marker of clinical risk that reflects complex social and psychological factors, which may include coruminative behaviors. Another possible explanation for the particularly strong link between incoming calls and subsequent anxiety is that the calls themselves involve stressful interpersonal interactions, such as conflict with peers, bullying, or increased monitoring from parents. The current study was not designed to examine these questions, and future work should attempt to determine whether phone communication is with parents or peers and, taking a step further, introduce content analysis (e.g., from text messages) to extract the nature of the communication. Although informative, we have restricted our analyses to frequency of communication because content analysis pushes the boundaries of ethics and protection of privacy (Jacobson et al., 2020).

Taken together, these findings suggest that social behaviors, such as frequency of phone communication, is a marker of risk for psychopathology following stress

and may serve as a mechanism linking the two. However, the current research should be considered in light of its limitations. The interpretation of changes in the frequency of social communication is limited in that it is unknown whether communication is with a peer or parent, and this relationship type influences communication method and support-seeking behavior (Blair et al., 2015; Bryant et al., 2006; Madell & Muncer, 2007). Moreover, perceived social support from parents compared with peers during adolescence could differentially affect risk for depression (Stice et al., 2004). Future work should identify whether the social communication driving the link between stress and psychopathology is primarily explained by communication with peers or parents.

In addition, the scope of social communication here is limited to frequency of phone calls and text messages, although communication may also be taking place in person or via other social media platforms popular among adolescents, such as WhatsApp, Snap-Chat, and Instagram. Future work should aim to isolate the unique contribution of phone communication to the current findings compared with changes in general phone usage (e.g., screen time) or general sociability (e.g., face-to-face communication). Furthermore, as discussed, the current analyses are limited to a sample of 30 adolescent females, which limits the generalizability of the current study. Although the sample size is restricted because of the intensive longitudinal nature of the study design, the sample includes community members that are representative for a wide range of socioeconomic status and risk for psychopathology (see Method section). The focus on females was chosen by design to reduce interindividual variability and capitalize on a group that is at particularly high risk for problematic phone use and internalizing problems (Hankin et al., 1998; Lewinsohn et al., 1995; Roser et al., 2016). However, future work should aim to generalize these findings to a larger sample including males and investigate any gender-specific effects. Finally, analytical approaches used in the current work should be leveraged to identify intervention points on the basis of how frequency of social communication can confer risk or resilience to psychopathology following stress (Nahum-Shani et al., 2018).

The current research suggests that increases in social communication using mobile devices relative to adolescents' average usage could portend negative consequences for adolescents. These findings do not necessarily suggest that adolescents should not communicate with others following stressful events, but rather, it may be important to consider the nature of that communication. In addition to the intense and constant attunement to potential communication and

the accompanying anxiety associated with phone separation (Skierkowski & Wood, 2012), some electronic communication may lead to more opportunities for stress (Weinstein & Selman, 2016), including greater potential for misunderstanding (Coyne et al., 2011), or embolden more negative treatment or bullying (Jones et al., 2013). Furthermore, some cell phone users exhibit compulsive behaviors termed problematic cell phone use (Billieux, 2012), which can lead to dysfunction (e.g., not completing expected demands), stress, and symptoms of anxiety and depression in both adolescents and adults (Coyne et al., 2018, 2019; Lister-Landman et al., 2017; Murdock, 2013; Redmayne et al., 2013; Roser et al., 2016; Thomée et al., 2011). Thus, it is important to closely examine social behaviors in the form of phone communication as a mechanism through which SLEs might contribute to internalizing problems in adolescents. Whether these findings extend to other domains of functioning, such as relationship quality, risk behaviors, and substance use, is an important goal for future research.

### Conclusion

Although SLEs are a known risk factor for symptoms of depression and anxiety, the mechanisms underlying this tight temporal coupling remain poorly understood. Here, we used an intensive longitudinal design and leveraged digital phenotyping methods to understand how dynamic changes in social behaviors following exposure to SLEs relate to the emergence of internalizing symptoms at multiple timescales. We find that within-persons fluctuations in the frequency of social communication statistically explain the prospective link between stressful life events and anxiety symptoms. This work provides evidence for one pathway by which stressors can lead to worsening of internalizing symptoms and identifies frequency of social communication as a social process that confers risk for psychopathology following exposure to SLEs. Identifying mechanisms of risk using smartphone technology will allow for future innovation in how, when, and with whom to intervene and mitigate risk for stress-related psychopathology.

### **Transparency**

Action Editor: Erin B. Tone Editor: Kenneth J. Sher Author Contributions

K. A. McLaughlin, M. J. Dennison, and A. M. Rodman designed the research. A. M. Rodman analyzed the data and drafted the manuscript. P. Mair and S. Worthington provided statistical consultation. K. A. McLaughlin, C. M. Vidal Bustamante, M. J. Dennison, J. C. Flournoy, D. D. L. Coppersmith, E. C. Nook, S. Worthington, and P. Mair

provided critical comments and revisions. All of the authors approved the final manuscript for submission.

### Declaration of Conflicting Interests

The author(s) declared that there were no conflicts of interest with respect to the authorship or the publication of this article.

#### Funding

This work was supported by National Institute of Mental Health Grant R56-MH119194 (to K. A. McLaughlin), a One Mind Institute Rising Star Award (to K. A. McLaughlin), and a Jacobs Foundation Early Career Research Fellowship (to K. A. McLaughlin).

### Open Practices

All data and materials have been made publicly available via OSF and can be accessed at https://osf.io/3amdg. This article has received badges for Open Data and Open Materials. More information about the Open Practices badges can be found at https://www.psychologicalscience.org/publications/badges.





### **ORCID iDs**

Alexandra M. Rodman https://orcid.org/0000-0003-4640-7159
John C. Flournoy https://orcid.org/0000-0003-1735-1221
Erik C. Nook https://orcid.org/0000-0001-7967-0792
Steven Worthington https://orcid.org/0000-0001-9550-5797

### Supplemental Material

Additional supporting information can be found at http://journals.sagepub.com/doi/suppl/10.1177/2167702621991804

## References

- Alto, M., Handley, E., Rogosch, F., Cicchetti, D., & Toth, S. (2018). Maternal relationship quality and peer social acceptance as mediators between child maltreatment and adolescent depressive symptoms: Gender differences. *Journal of Adolescence*, *63*, 19–28. https://doi.org/10.1016/j.adolescence.2017.12.004
- Angster, A., Frank, M., & Lester, D. (2010). An exploratory study of students' use of cell phones, texting, and social networking sites. *Psychological Reports*, *107*(2), 402–404. https://doi.org/10.2466/17.PR0.107.5.402-404
- Aydin, D., Feychting, M., Schüz, J., Andersen, T. V., Poulsen, A. H., Prochazka, M., Klæboe, L., Kuehni, C. E., Tynes, T., & Röösli, M. (2011). Predictors and overestimation of recalled mobile phone use among children and adolescents. *Progress in Biophysics and Molecular Biology*, 107(3), 356–361. https://doi.org/10.1016/j.pbiomolbio.2011.08.013
- Barnes, G. M., Hoffman, J. H., Welte, J. W., Farrell, M. P., & Dintcheff, B. A. (2007). Adolescents' time use: Effects on substance use, delinquency and sexual activity. *Journal of Youth and Adolescence*, *36*(5), 697–710. https://doi.org/10.1007/s10964-006-9075-0
- Baumeister, R. F., & Leary, M. R. (1995). The need to belong: Desire for interpersonal attachments as a fundamental human motivation. *Psychological Bulletin*, *117*(3), 497–529. https://doi.org/10.1037/0033-2909.117.3.497

- Billieux, J. (2012). Problematic use of the mobile phone: A literature review and a pathways model. *Current Psychiatry Reviews*, 8(4), 299–307. https://doi.org/10.2174/157340012803520522
- Blair, B. L., Fletcher, A. C., & Gaskin, E. R. (2015). Cell phone decision making: Adolescents' perceptions of how and why they make the choice to text or call. *Youth & Society*, *47*(3), 395–411. https://doi.org/10.1177/0044118X13499594
- Brown, B. B. (1990). Peer groups and peer cultures. In S. S. Feldman & G. R. Elliott (Eds.), *At the threshold: The developing adolescent* (pp. 171–196). Harvard University Press.
- Bryant, J. A., Sanders-Jackson, A., & Smallwood, A. M. K. (2006). IMing, text messaging, and adolescent social networks. *Journal of Computer-Mediated Communication*, 11(2), 577–592. https://doi.org/10.1111/j.1083-6101.2006.00028.x
- Bürkner, P.-C. (2017). brms: An R package for Bayesian multilevel models using Stan. *Journal of Statistical Software*, 80(1). https://doi.org/10.18637/jss.v080.i01
- Cacioppo, J. T., & Hawkley, L. C. (2003). Social isolation and health, with an emphasis on underlying mechanisms. *Perspectives in Biology and Medicine*, 46(3), \$39–\$52. https://doi.org/10.1353/pbm.2003.0063
- Cairns, R. B., Leung, M.-C., Buchanan, L., & Cairns, B. D. (1995). Friendships and social networks in childhood and adolescence: Fluidity, reliability, and interrelations. *Child Development*, 66(5), 1330–1345. https://doi.org/10.1111/j.1467-8624.1995.tb00938.x
- Chaby, L. E., Cavigelli, S. A., Hirrlinger, A. M., Caruso, M. J., & Braithwaite, V. A. (2015). Chronic unpredictable stress during adolescence causes long-term anxiety. *Behavioural Brain Research*, 278, 492–495. https://doi.org/10.1016/j.bbr.2014.09.003
- Clarke, A. T. (2006). Coping with interpersonal stress and psychosocial health among children and adolescents: A meta-analysis. *Journal of Youth and Adolescence*, *35*(1), 10–23. https://doi.org/10.1007/s10964-005-9001-x
- Cohen, S. (2004). Social relationships and health. *The American Psychologist*, *59*(8), 676–684. https://doi.org/10.1037/0003-066X.59.8.676
- Cohen, S., & Wills, T. A. (1985). Stress, social support, and the buffering hypothesis. *Psychological Bulletin*, *98*(2), 310–357. https://doi.org/10.1037/0033-2909.98.2.310
- Cole, D. A., Nolen-Hoeksema, S., Girgus, J., & Paul, G. (2006). Stress exposure and stress generation in child and adolescent depression: A latent trait-state-error approach to longitudinal analyses. *Journal of Abnormal Psychology*, 115(1), 40–51. https://doi.org/10.1037/0021-843X.115.1.40
- Coppersmith, D. D. L., Kleiman, E. M., Glenn, C. R., Millner, A. J., & Nock, M. K. (2019). The dynamics of social support among suicide attempters: A smartphone-based daily diary study. *Behaviour Research and Therapy*, *120*, Article 103348. https://doi.org/10.1016/j.brat.2018.11.016
- Coyne, S. M., Padilla-Walker, L. M., & Holmgren, H. G. (2018). A six-year longitudinal study of texting trajectories during adolescence. *Child Development*, 89(1), 58–65. https://doi.org/10.1111/cdev.12823
- Coyne, S. M., Stockdale, L., Busby, D., Iverson, B., & Grant, D. M. (2011). "I luv u :)!": A descriptive study of the

media use of individuals in romantic relationships. *Family Relations*, 60(2), 150–162. https://doi.org/10.1111/j.1741-3729.2010.00639.x

- Coyne, S. M., Stockdale, L., & Summers, K. (2019). Problematic cell phone use, depression, anxiety, and self-regulation: Evidence from a three year longitudinal study from adolescence to emerging adulthood. *Computers in Human Behavior*, *96*, 78–84. https://doi.org/10.1016/j.chb.2019.02.014
- Daley, S. E., Hammen, C., Burge, D., Davila, J., Paley, B., Lindberg, N., & Herzberg, D. S. (1997). Predictors of the generation of episodic stress: A longitudinal study of late adolescent women. *Journal of Abnormal Psychology*, 106(2), 251–259. https://doi.org/10.1037/0021-843X.106 .2.251
- Enders, C. K., & Tofighi, D. (2007). Centering predictor variables in cross-sectional multilevel models: A new look at an old issue. *Psychological Methods*, *12*(2), 121–138. https://doi.org/10.1037/1082-989X.12.2.121
- Espejo, E. P., Hammen, C. L., Connolly, N. P., Brennan, P. A., Najman, J. M., & Bor, W. (2007). Stress sensitization and adolescent depressive severity as a function of child-hood adversity: A link to anxiety disorders. *Journal of Abnormal Child Psychology*, *35*(2), 287–299. https://doi.org/10.1007/s10802-006-9090-3
- Fombonne, E., Wostear, G., Cooper, V., Harrington, R., & Rutter, M. (2001a). The Maudsley long-term follow-up of child and adolescent depression: 1. Psychiatric outcomes in adulthood. *The British Journal of Psychiatry*, *179*(3), 210–217. https://doi.org/10.1192/bjp.179.3.210
- Fombonne, E., Wostear, G., Cooper, V., Harrington, R., & Rutter, M. (2001b). The Maudsley long-term follow-up of child and adolescent depression: 2. Suicidality, criminality and social dysfunction in adulthood. *The British Journal of Psychiatry*, *179*(3), 218–223. https://doi.org/10.1192/bjp.179.3.218
- Frison, E., & Eggermont, S. (2015). The impact of daily stress on adolescents' depressed mood: The role of social support seeking through Facebook. *Computers in Human Behavior*, 44, 315–325. https://doi.org/10.1016/j.chb.2014.11.070
- Galaif, E. R., Sussman, S., Chou, C.-P., & Wills, T. A. (2003). Longitudinal relations among depression, stress, and coping in high risk youth. *Journal of Youth and Adolescence*, 32(4), 243–258. https://doi.org/10.1023/A:1023028809718
- Ge, X., Conger, R. D., & Elder, G. H., Jr. (2001). Pubertal transition, stressful life events, and the emergence of gender differences in adolescent depressive symptoms. *Developmental Psychology*, *37*(3), 404–417. https://doi.org/10.1037/0012-1649.37.3.404
- Gelman, A., & Rubin, D. B. (1992). Inference from iterative simulation using multiple sequences. *Statistical Science*, 7(4), 457–472. https://doi.org/10.1214/ss/1177011136
- George, M. J., Russell, M. A., Piontak, J. R., & Odgers, C. L. (2018). Concurrent and subsequent associations between daily digital technology use and high-risk adolescents' mental health symptoms. *Child Development*, 89(1), 78–88. https://doi.org/10.1111/cdev.12819
- Grant, K. E., Compas, B. E., Stuhlmacher, A. F., Thurm, A. E., McMahon, S. D., & Halpert, J. A. (2003). Stressors and child

- and adolescent psychopathology: Moving from markers to mechanisms of risk. *Psychological Bulletin*, *129*(3), 447–466. https://doi.org/10.1037/0033-2909.129.3.447
- Grant, K. E., Compas, B. E., Thurm, A. E., McMahon, S. D., & Gipson, P. Y. (2004). Stressors and child and adolescent psychopathology: Measurement issues and prospective effects. *Journal of Clinical Child & Adolescent Psychology*, *33*(2), 412–425. https://doi.org/10.1207/s15374424jccp3302\_23
- Hammen, C. (1988). Self-cognitions, stressful events, and the prediction of depression in children of depressed mothers. *Journal of Abnormal Child Psychology*, *16*, 347–360. https://doi.org/10.1007/BF00913805
- Hammen, C. (1991). Generation of stress in the course of unipolar depression. *Journal of Abnormal Psychology*, *100*(4), 555–561. https://doi.org/10.1037/0021-843X.100.4.555
- Hammen, C. (2005). Stress and depression. *Annual Review of Clinical Psychology*, 1(1), 293–319. https://doi.org/10.1146/annurev.clinpsy.1.102803.143938
- Hammen, C., Henry, R., & Daley, S. E. (2000). Depression and sensitization to stressors among young women as a function of childhood adversity. *Journal of Consulting* and Clinical Psychology, 68(5), 782–787. https://doi. org/10.1037//0022-006X.68.5.782
- Hankin, B. L. (2008). Rumination and depression in adolescence: Investigating symptom specificity in a multiwave prospective study. *Journal of Clinical Child & Adolescent Psychology*, *37*(4), 701–713. https://doi.org/10.1080/15374410802359627
- Hankin, B. L., Abramson, L. Y., Moffitt, T. E., Silva, P. A., McGee, R., & Angell, K. E. (1998). Development of depression from preadolescence to young adulthood: Emerging gender differences in a 10-year longitudinal study. *Journal of Abnormal Psychology*, 107(1), 128–140. https://doi.org/10.1037/0021-843X.107.1.128
- Harari, G. M., Müller, S. R., Stachl, C., Wang, R., Wang, W., Bühner, M., Rentfrow, P. J., Campbell, A. T., & Gosling, S. D. (2020). Sensing sociability: Individual differences in young adults' conversation, calling, texting, and app use behaviors in daily life. *Journal of Personality and Social Psychology*, 119(1), 204–228. https://doi.org/10.1037/pspp0000245
- Herman-Stahl, M., & Petersen, A. C. (1996). The protective role of coping and social resources for depressive symptoms among young adolescents. *Journal of Youth and Adolescence*, *25*(6), 733–753. https://doi.org/10.1007/BF01537451
- Hoffman, M. D., & Gelman, A. (2014). The no-U-turn sampler: Adaptively setting path lengths in Hamiltonian Monte Carlo. *Journal of Machine Learning Research*, 15, 1593– 1623.
- Inyang, I., Benke, G., Morrissey, J., McKenzie, R., & Abramson, M. (2009). How well do adolescents recall use of mobile telephones? Results of a validation study. *BMC Medical Research Methodology*, 9(1), Article 36. https://doi.org/10.1186/1471-2288-9-36
- Jacobson, N. C., Bentley, K. H., Walton, A., Wang, S. B., Fortgang, R. G., Millner, A. J., Coombs, G., Rodman, A. M., & Coppersmith, D. D. L. (2020). Ethical dilemmas posed

- by mobile health and machine learning within research in psychiatry. *Bulletin of the World Health Organization*, *98*(4), 270–276. https://doi.org/10.2471/BLT.19.237107
- Jenness, J. L., Peverill, M., King, K. M., Hankin, B. L., & McLaughlin, K. A. (2019). Dynamic associations between stressful life events and adolescent internalizing psychopathology in a multiwave longitudinal study. *Journal of Abnormal Psychology*, 128(6), 596–609. https://doi.org/10.1037/abn0000450
- Joiner, T. E., Katz, J., & Lew, A. (1999). Harbingers of depressotypic reassurance seeking: Negative life events, increased anxiety, and decreased self-esteem. *Personality* and Social Psychology Bulletin, 25(5), 632–639. https:// doi.org/10.1177/0146167299025005008
- Jones, L. M., Mitchell, K. J., & Finkelhor, D. (2013). Online harassment in context: Trends from three Youth Internet Safety Surveys (2000, 2005, 2010). *Psychology of Violence*, 3(1), 53–69. https://doi.org/10.1037/a0030309
- Kaufman, J., Birmaher, B., Brent, D., Rao, U., Flynn, C., Moreci, P., Williamson, D., & Ryan, N. (1997). Schedule for Affective Disorders and Schizophrenia for School-Age Children-Present and Lifetime Version (K-SADS-PL): Initial reliability and validity data. *Journal of the American Academy of Child & Adolescent Psychiatry*, 36(7), 980– 988. https://doi.org/10.1097/00004583-199707000-00021
- Kendler, K. S., Karkowski, L. M., & Prescott, C. A. (1999). Causal relationship between stressful life events and the onset of major depression. *American Journal of Psychiatry*, 156(6), 837–841. https://doi.org/10.1176/ajp.156.6.837
- Kessler, R. C., Berglund, P., Demler, O., Jin, R., Merikangas, K. R., & Walters, E. E. (2005). Lifetime prevalence and age-ofonset distributions of DSM-IV disorders in the National Comorbidity Survey Replication. *Archives of General Psychiatry*, 62(6), 593–602. https://doi.org/10.1001/arch psyc.62.6.593
- Kroenke, K., Spitzer, R. L., & Williams, J. B. W. (2001). The PHQ-9. *Journal of General Internal Medicine*, 16(9), 606–613. https://doi.org/10.1046/j.1525-1497.2001.016009606.x
- Larson, R. (2001). How U.S. children and adolescents spend time: What it does (and doesn't) tell us about their development. *Current Directions in Psychological Science*, 10(5), 160–164. https://doi.org/10.1111/1467-8721.00139
- Larson, R., & Ham, M. (1993). Stress and "storm and stress" in early adolescence: The relationship of negative events with dysphoric affect. *Developmental Psychology*, 29(1), 130–140. https://doi.org/10.1037/0012-1649.29.1.130
- Lenhart, A., Ling, R., Campbell, S., & Purcell, K. (2010). Teens and mobile phones: Text messaging explodes as teens embrace it as the centerpiece of their communication strategies with friends (ED525059). ERIC. https://files.eric.ed.gov/fulltext/ED525059.pdf
- Lewinsohn, P. M., Gotlib, I. H., & Seeley, J. R. (1995). Adolescent psychopathology: IV. Specificity of psychosocial risk factors for depression and substance abuse in older adolescents. *Journal of the American Academy of Child & Adolescent Psychiatry*, 34(9), 1221–1229. https://doi.org/10.1097/00004583-199509000-00021
- Lister-Landman, K. M., Domoff, S. E., & Dubow, E. F. (2017). The role of compulsive texting in adolescents' academic

- functioning. *Psychology of Popular Media Culture*, 6(4), 311–325. https://doi.org/10.1037/ppm0000100
- Lüdecke, D. (2019). sjstats: Statistical functions for regression models (Version 0.17.6) [Computer software]. Comprehensive R Archive Network. https://cran.r-project.org/package=sjstats
- Madell, D. E., & Muncer, S. J. (2007). Control over social interactions: An important reason for young people's use of the Internet and mobile phones for communication? *CyberPsychology & Behavior*, *10*(1), 137–140. https://doi.org/10.1089/cpb.2006.9980
- Maxwell, S. E., & Cole, D. A. (2007). Bias in cross-sectional analyses of longitudinal mediation. *Psychological Methods*, *12*(1), 23–44. https://doi.org/10.1037/1082-989X.12.1.23
- Mazure, C. M. (1998). Life stressors as risk factors in depression. *Clinical Psychology: Science and Practice*, *5*(3), 291–313. https://doi.org/10.1111/j.1468-2850.1998.tb00151.x
- McEwen, B. S. (2003). Mood disorders and allostatic load. *Biological Psychiatry*, 54(3), 200–207. https://doi.org/ 10.1016/S0006-3223(03)00177-X
- McLaughlin, K. A., Green, J. G., Gruber, M. J., Sampson, N. A., Zaslavsky, A. M., & Kessler, R. C. (2012). Childhood adversities and first onset of psychiatric disorders in a national sample of US adolescents. *Archives of General Psychiatry*, 69(11), 1151–1160. https://doi.org/10.1001/archgenpsychiatry.2011.2277
- Michl, L. C., McLaughlin, K. A., Shepherd, K., & Nolen-Hoeksema, S. (2013). Rumination as a mechanism linking stressful life events to symptoms of depression and anxiety: Longitudinal evidence in early adolescents and adults. *Journal of Abnormal Psychology*, 122(2), 339–352. https://doi.org/10.1037/a0031994
- Monroe, S. M., & Reid, M. W. (2008). Gene-environment interactions in depression research: Genetic polymorphisms and life-stress polyprocedures. *Psychological Science*, *19*(10), 947–956. https://doi.org/10.1111/j.1467-9280.2008.02181.x
- Monroe, S. M., Rohde, P., Seeley, J. R., & Lewinsohn, P. M. (1999). Life events and depression in adolescence: Relationship loss as a prospective risk factor for first onset of major depressive disorder. *Journal of Abnormal Psychology*, 108(4), 606–614. https://doi.org/10.1037//0021-843x.108.4.606
- Murberg, T. A., & Bru, E. (2005). The role of coping styles as predictors of depressive symptoms among adolescents: A prospective study. *Scandinavian Journal of Psychology*, 46(4), 385–393. https://doi.org/10.1111/j.1467-9450.2005.00469.x
- Murdock, K. K. (2013). Texting while stressed: Implications for students' burnout, sleep, and well-being. *Psychology of Popular Media Culture*, *2*(4), 207–221. https://doi.org/10.1037/ppm0000012
- Nahum-Shani, I., Smith, S. N., Spring, B. J., Collins, L. M., Witkiewitz, K., Tewari, A., & Murphy, S. A. (2018). Justin-time adaptive interventions (JITAIs) in mobile health: Key components and design principles for ongoing health behavior support. *Annals of Behavioral Medicine*, 52(6), 446–462. https://doi.org/10.1007/s12160-016-9830-8

Nelson, E. E., Leibenluft, E., McClure, E. B., & Pine, D. S. (2005). The social re-orientation of adolescence: A neuroscience perspective on the process and its relation to psychopathology. *Psychological Medicine*, *35*(2), 163–174. https://doi.org/10.1017/s0033291704003915

- Oh, H. J., Lauckner, C., Boehmer, J., Fewins-Bliss, R., & Li, K. (2013). Facebooking for health: An examination into the solicitation and effects of health-related social support on social networking sites. *Computers in Human Behavior*, 29(5), 2072–2080. https://doi.org/10.1016/j.chb.2013.04.017
- Orben, A., & Przybylski, A. K. (2019a). The association between adolescent well-being and digital technology use. *Nature Human Behaviour*, *3*(2), 173–182. https://doi.org/10.1038/s41562-018-0506-1
- Orben, A., & Przybylski, A. K. (2019b). Screens, teens, and psychological well-being: Evidence from three time-use-diary studies. *Psychological Science*, *30*(5), 682–696. https://doi.org/10.1177/0956797619830329
- Padilla-Walker, L. M., Coyne, S. M., & Fraser, A. M. (2012). Getting a high-speed family connection: Associations between family media use and family connection. *Family Relations*, 61(3), 426–440. https://doi.org/10.1111/j.1741-3729.2012.00710.x
- Paus, T., Keshavan, M., & Giedd, J. N. (2008). Why do many psychiatric disorders emerge during adolescence? *Nature Reviews Neuroscience*, 9(12), 947–957. https://doi.org/10.1038/nrn2513
- Pine, D. S., Cohen, P., Gurley, D., Brook, J., & Ma, Y. (1998). The risk for early-adulthood anxiety and depressive disorders in adolescents with anxiety and depressive disorders. *Archives of General Psychiatry*, *55*(1), 56–64. https://doi.org/10.1001/archpsyc.55.1.56
- Potthoff, J. G., Holahan, C. J., & Joiner, T. E. (1995). Reassurance seeking, stress generation, and depressive symptoms: An integrative model. *Journal of Personality and Social Psychology*, 68(4), 664–670. https://doi.org/10.1037/0022-3514.68.4.664
- Prinstein, M. J., & Aikins, J. W. (2004). Cognitive moderators of the longitudinal association between peer rejection and adolescent depressive symptoms. *Journal of Abnormal Child Psychology*, *32*(2), 147–158. https://doi.org/10.1023/B:JACP.0000019767.55592.63
- Prinstein, M. J., Boergers, J., Spirito, A., Little, T. D., & Grapentine, W. L. (2000). Peer functioning, family dysfunction, and psychological symptoms in a risk factor model for adolescent inpatients' suicidal ideation severity. *Journal of Clinical Child Psychology*, 29(3), 392–405. https://doi.org/10.1207/S15374424JCCP2903\_10
- Prinstein, M. J., Borelli, J. L., Cheah, C. S. L., Simon, V. A., & Aikins, J. W. (2005). Adolescent girls' interpersonal vulnerability to depressive symptoms: A longitudinal examination of reassurance-seeking and peer relationships. *Journal of Abnormal Psychology*, 114(4), 676–688. https://doi.org/10.1037/0021-843X.114.4.676
- R Core Team. (2019). R: A language and environment for statistical computing (Version 3.5.2) [Computer software].
   R Foundation for Statistical Computing. http://www.R-project.org

Redmayne, M., Smith, E., & Abramson, M. J. (2013). The relationship between adolescents' well-being and their wireless phone use: A cross-sectional study. *Environmental Health*, *12*(1), Article 90. https://doi.org/10.1186/1476-069X-12-90

- Rodman, A. M., Powers, K. E., & Somerville, L. H. (2017). Development of self-protective biases in response to social evaluative feedback. *Proceedings of the National Academy of Sciences, USA*, 114(50), 13158–13163. https://doi.org/10.1073/pnas.1712398114
- Rose, A. J. (2002). Co-rumination in the friendships of girls and boys. *Child Development*, *73*(6), 1830–1843. https://doi.org/10.1111/1467-8624.00509
- Roser, K., Schoeni, A., Foerster, M., & Röösli, M. (2016). Problematic mobile phone use of Swiss adolescents: Is it linked with mental health or behaviour? *International Journal of Public Health*, *61*(3), 307–315. https://doi.org/10.1007/s00038-015-0751-2
- Saeb, S., Zhang, M., Karr, C. J., Schueller, S. M., Corden, M. E., Kording, K. P., & Mohr, D. C. (2015). Mobile phone sensor correlates of depressive symptom severity in daily-life behavior: An exploratory study. *Journal of Medical Internet Research*, 17(7), Article e175. https://doi.org/10.2196/jmir.4273
- Saha, R., Huebner, E. S., Hills, K. J., Malone, P. S., & Valois, R. F. (2014). Social coping and life satisfaction in adolescents. *Social Indicators Research*, 115(1), 241–252. https://doi.org/10.1007/s11205-012-0217-3
- Sánchez-Martínez, M., & Otero, A. (2008). Factors associated with cell phone use in adolescents in the community of Madrid (Spain). *CyberPsychology & Behavior*, 12(2), 131–137. https://doi.org/10.1089/cpb.2008.0164
- Sano, A., Taylor, S., McHill, A. W., Phillips, A. J., Barger, L. K., Klerman, E., & Picard, R. W. (2018). Identifying objective physiological markers and modifiable behaviors for self-reported stress and mental health status using wearable sensors and mobile phones: Observational study. *Journal of Medical Internet Research*, 20(6), Article e210. https://doi.org/10.2196/jmir.9410
- Schwartz-Mette, R. A., & Rose, A. J. (2012). Co-rumination mediates contagion of internalizing symptoms within youths' friendships. *Developmental Psychology*, 48(5), 1355–1365. https://doi.org/10.1037/a0027484
- Sebastian, C., Viding, E., Williams, K. D., & Blakemore, S. -J. (2010). Social brain development and the affective consequences of ostracism in adolescence. *Brain and Cognition*, 72(1), 134–145. https://doi.org/10.1016/j.bandc.2009.06.008
- Sequeira, L., Battaglia, M., Perrotta, S., Merikangas, K., & Strauss, J. (2019). Digital phenotyping with mobile and wearable devices: Advanced symptom measurement in child and adolescent depression. *Journal of the American Academy of Child & Adolescent Psychiatry*, *58*(9), 841–845. https://doi.org/10.1016/j.jaac.2019.04.011
- Silk, J. S., Stroud, L. R., Siegle, G. J., Dahl, R. E., Lee, K. H., & Nelson, E. E. (2012). Peer acceptance and rejection through the eyes of youth: Pupillary, eyetracking and ecological data from the Chatroom Interact task. Social Cognitive and Affective Neuroscience, 7(1), 93–105. https:// doi.org/10.1093/scan/nsr044

- Skierkowski, D., & Wood, R. M. (2012). To text or not to text? The importance of text messaging among college-aged youth. *Computers in Human Behavior*, 28(2), 744–756. https://doi.org/10.1016/j.chb.2011.11.023
- Sliwinski, M. J., Almeida, D. M., Smyth, J., & Stawski, R. S. (2009). Intraindividual change and variability in daily stress processes: Findings from two measurement-burst diary studies. *Psychology and Aging*, 24(4), 828–840. https://doi.org/10.1037/a0017925
- Somerville, L. H. (2013). The teenage brain: Sensitivity to social evaluation. *Current Directions in Psychological Science*, *22*(2), 121–127. https://doi.org/10.1177/09637 21413476512
- Somerville, L. H., Jones, R. M., Ruberry, E. J., Dyke, J. P., Glover, G., & Casey, B. J. (2013). The medial prefrontal cortex and the emergence of self-conscious emotion in adolescence. *Psychological Science*, *24*(8), 1554–1562. https://doi.org/10.1177/0956797613475633
- Spitzer, R. L., Kroenke, K., Williams, J. B. W., & Löwe, B. (2006). A brief measure for assessing generalized anxiety disorder: The GAD-7. *Archives of Internal Medicine*, *166*(10), 1092–1097. https://doi.org/10.1001/archinte.166.10.1092
- Stan Development Team. (2018). *The Stan core library* (Version 2.18.0) [Computer software]. http://mc-stan.org
- Stawski, R. S., Sliwinski, M. J., Almeida, D. M., & Smyth, J. M. (2008). Reported exposure and emotional reactivity to daily stressors: The roles of adult-age and global perceived stress. *Psychology and Aging*, *23*(1), 52–61. https://doi.org/10.1037/0882-7974.23.1.52
- Stice, E., Ragan, J., & Randall, P. (2004). Prospective relations between social support and depression: Differential direction of effects for parent and peer support? *Journal of Abnormal Psychology*, *113*(1), 155–159. https://doi.org/10.1037/0021-843X.113.1.155
- Stroud, L. R., Foster, E., Papandonatos, G. D., Handwerger, K., Granger, D. A., Kivlighan, K. T., & Niaura, R. (2009). Stress response and the adolescent transition: Performance versus

- peer rejection stressors. *Development and Psychopathology*, 21(1), 47–68. https://doi.org/10.1017/S0954579409000042
- Thomée, S., Härenstam, A., & Hagberg, M. (2011). Mobile phone use and stress, sleep disturbances, and symptoms of depression among young adults—A prospective cohort study. *BMC Public Health*, *11*(1), Article 66. https://doi.org/10.1186/1471-2458-11-66
- Torous, J., Kiang, M. V., Lorme, J., & Onnela, J.-P. (2016). New tools for new research in psychiatry: A scalable and customizable platform to empower data driven smartphone research. *JMIR Mental Health*, *3*(2), Article e16. https://doi.org/10.2196/mental.5165
- van Roekel, E., Keijsers, L., & Chung, J. M. (2019). A review of current ambulatory assessment studies in adolescent samples and practical recommendations. *Journal of Research on Adolescence*, *29*(3), 560–577. https://doi.org/10.1111/jora.12471
- Weeks, D. G., Michela, J. L., Peplau, L. A., & Bragg, M. E. (1980). Relation between loneliness and depression: A structural equation analysis. *Journal of Personality and Social Psychology*, 39(6), 1238–1244. https://doi.org/10.1037/h0077709
- Weinstein, E. C., & Selman, R. L. (2016). Digital stress: Adolescents' personal accounts. *New Media & Society*, 18(3), 391–409. https://doi.org/10.1177/146144481454
- Williams, K. D. (2007). Ostracism. *Annual Review of Psychology*, 58(1), 425–452. https://doi.org/10.1146/annurev.psych.58.110405.085641
- Zawadzki, M. J., Scott, S. B., Almeida, D. M., Lanza, S. T., Conroy, D. E., Sliwinski, M. J., Kim, J., Marcusson-Clavertz, D., Stawski, R. S., Green, P. M., Sciamanna, C. N., Johnson, J. A., & Smyth, J. M. (2019). Understanding stress reports in daily life: A coordinated analysis of factors associated with the frequency of reporting stress. *Journal of Behavioral Medicine*, 42(3), 545–560. https://doi.org/10.1007/s10865-018-00008-x